

Facts and Figures

Office market Frankfurt am Main Q3 2021



"The best way of obtaining Information is to provide some in the first place."

Quote from Niccolò Machiavelli

If you require any further information, please do not hesitate to contact us. We can put you in touch with our specialists who are always happy to provide you with expert support. We look forward to hearing from you!



Dr. Konrad Kanzler Head of Research +49 (0) 69 - 970 505-614 konrad.kanzler@nai-apollo.de



Andreas Wende Managing Partner +49 (0) 69 - 970 505-171 andreas.wende@nai-apollo.de



Martin Angersbach Director Business Development Office Germany +49 (0) 69 - 970 505-122 martin.angersbach@nai-apollo.de



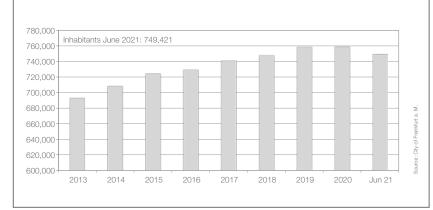
Lenny Lemler Director Investment +49 (0) 69 - 970 505-174 lenny.lemler@nai-apollo.de



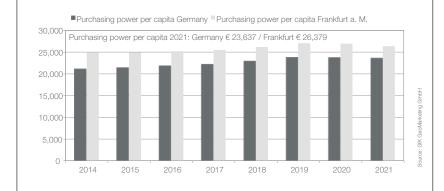


Market Environment

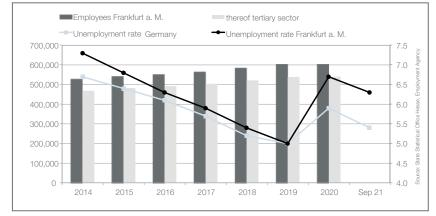
Population development Frankfurt a. M.



Purchasing power per capita Germany and Frankfurt a. M.



Unemployment / employees subject to social insur. contribution



Consumer price index Germany and Hesse



The population of Frankfurt am Main amounted to 749,421 at the end of June 2021, falling below 750,000 for the first time since February 2019. Lower migration caused by measures to contain the coronavirus pandemic is a primary cause of this decline. Once the pandemic is over, it's extremely likely that Frankfurt will experience increased mobility levels that in turn will drive population growth.

The Frankfurt employment market has already shown noticeable signs of recovery. The current unemployment rate of 6.3 % in September 2021 is 1.2 percentage points below the previous year's level. A further decline is highly likely. Job vacancies have increased by about 1,300 to around 7,700 compared to the previous year, reflecting economic growth and improved business sentiment.

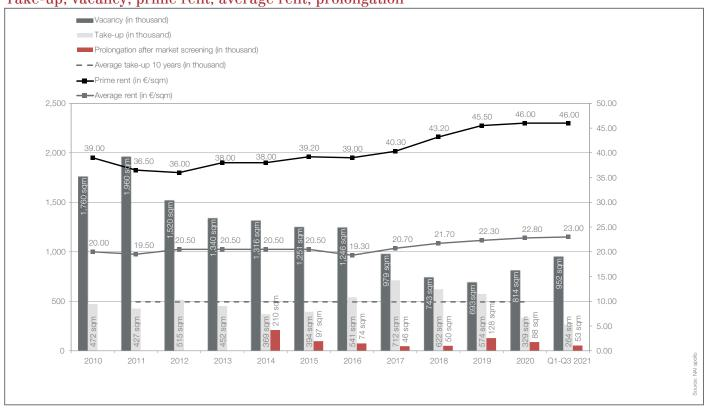
Confidence has also significantly increased among companies within the region, as indicated by the latest Mittelstandsbericht (SME report) 2021 from the Chamber of Industry and Commerce for the Frankfurt am Main district. It's again the case that more companies rate their current business situation as positive rather than negative. and they are also generally more optimistic about the future. However, the picture is somewhat mixed. While sectors such as the finance, credit and insurance industries are almost back to pre-crisis levels, restrictions caused by the pandemic continue to have a negative impact especially on the catering sector or parts of the retail sector.

In the coming months, the Frankfurt market is expected to continue to recover in line with the overall economic development. In the latest Joint Economic Forecast published on behalf of the Federal Ministry for Economic Affairs and Energy, GDP growth for Germany as a whole is forecast at 2.4 % for 2021 and 4.8 % for 2022.



Market Data





The Frankfurt office market (incl. Eschborn and Offenbach-Kaiserlei) picked up noticeably in the first nine months of 2021. Alongside the overall economy, the office market has to some extent returned to more normal levels. Accordingly, not only has total take-up increased, but the number of registered deals is also higher. The market performed particularly strongly in the third quarter, when take-up by tenants and owner-occupiers amounted to 93,100 sqm and surpassed the year ago level of 91,400 sqm. A total of around 263,500 sqm was registered within the first three quarters of 2021. This exceeded the previous year's volume of 207,500 sqm by 27 %. As expected, however, the result was still a fifth below the 10-year average. The number of deals reached 400 and was also well above the corresponding period of the previous year (Q1-Q3 2020: 314).

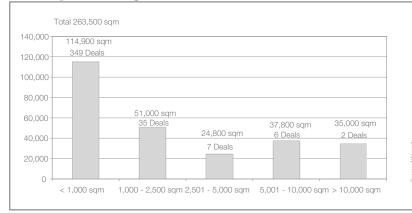
As space take-up increased, the renewal of leases by tenants that had actively explored the market became less of an issue. As of September 2021, around 53,000 sqm was registered here compared to around 81,000 sqm in the first three quarters of the previous year.

80,000 —	Total: 263	,500 sqm											68,	700 sqm	1
00,000 T													88	Deals	
70,000 +														_	
60,000 +															
50,000 -	44,400 sq	m													
	48 Deals	32,300 sqr	^m 28,000 sqr	m											
40,000 +		69 Deals		15,400 sqn	144.000					23,600 sqn	n				
30,000 -			00 Deals	55 Deals		<u>qm</u> 12,300 sqn	n			37 Deals					
20,000 +	_		_		10 Deals					_	7,000 sqm				
10.000						11 Deals	5,600 sqm	4,300 sqm	2,000 sq	m	15 Deals 3	,900 sqm	2,000 sqm		
10,000 -							17 Deals	7 Deals	4 Deals			3 Deals	2 Deals		
0 + B	Banking Distri	ct Westend	Station District	t City Centre	City West	Messe / Europaviertel	Nordend	Westhafen E	Bockenheim	Eschborn Ni	iederrad Lyoner Quartier	OF-Kaiserlei	Mertonviertel O	ther locatic	ons

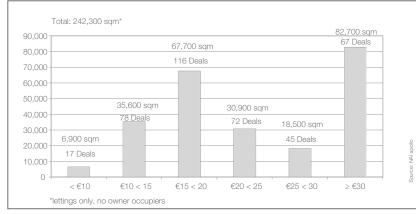
Take-up according to location Q1-Q3 2021



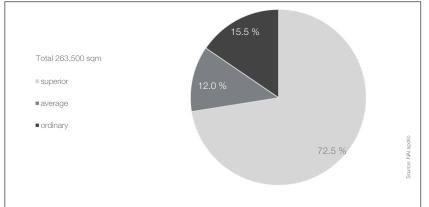
Take-up according to unit size Q1-Q3 2021



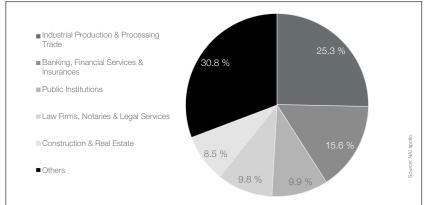
Take-up according to rents Q1-Q3 2021



Take-up according to space quality Q1-Q3 2021



Take-up according to industry Q1-Q3 2021



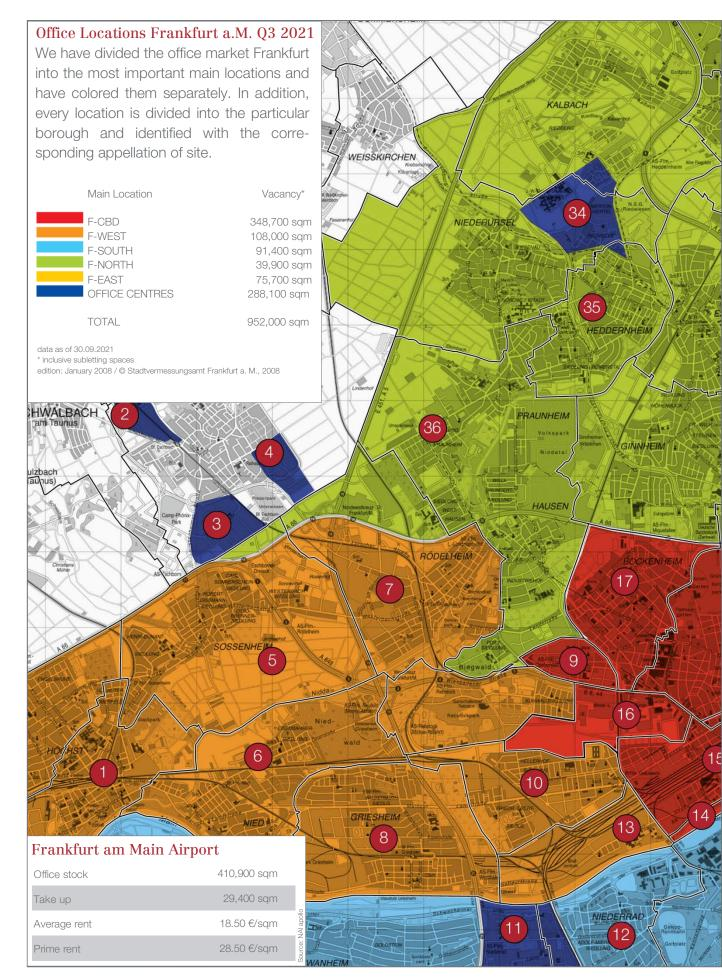
The recovery in market activity is evident in most of the size categories. Deals below 1,000 sqm accounted for a volume of 114,900 sqm in the Q1-Q3 2021 period, an increase of 24 % compared to the previous year. The clusters "1,000 - 2,500 sqm" and "5,001 - 10,000 sqm" registered increases of 57 % to 51,000 sqm and 140 % to 37,800 sqm respectively.

The largest deals in the Frankfurt office market had already taken place in the previous quarters. These include Nestlé, which leased almost 20,000 sqm in the "Kreisler" development, and the start of an owner-occupier development for Siemens in Gateway Gardens. Since around 15,000 sqm will be used by the owner, it is relevant to take-up figures. The largest lettings in the third quarter include the rentals by Corestate Capital of around 5,400 sqm in "Marienturm" and by Baker Tilly of around 4,400 sqm in "One".

The two largest deals of the year to date are still influencing how take-up is distributed by industry. The "industrial production & processing trade" sector tops the ranking with 66,800 sqm, followed by "banking, financial services & insurances" with 41,200 sqm. This indicates that the financial industry, which is of such importance for Frankfurt, is once again more disposed towards renting office space.

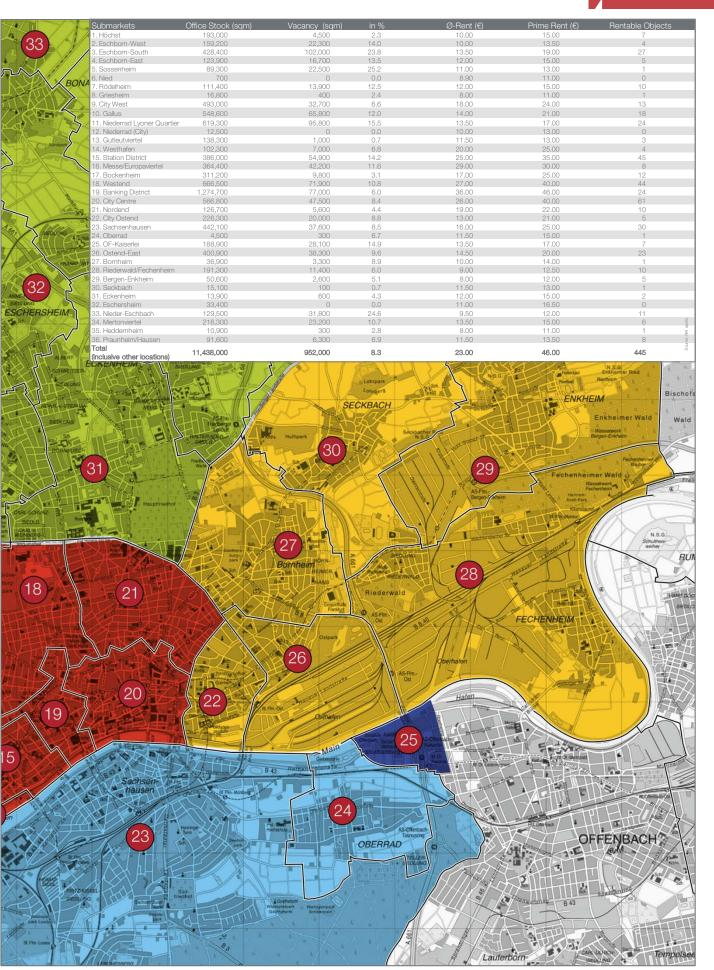
Following several larger leases in central office towers, the banking district is the most sought-after sub-market with take-up of 44,400 sqm. Westend, the airport and the station district follow closely behind. In total, the "CBD" again accounts for significantly more than half of take-up with a 60 % share. Lease signings in premium properties located in the banking district are driving up the average rent. This is now €23.00/sqm and has increased by €0.60/sqm compared to the previous guarter. The average rent is now also higher than the previous year's level (Q3 2020: €22.80/sqm). The prime rent is stable compared to the previous quarter at €46.00/sqm. Compared to Q3 2020, the rate has increased by €1.00/sqm.

Partner of the **Napollo group**



Napollo

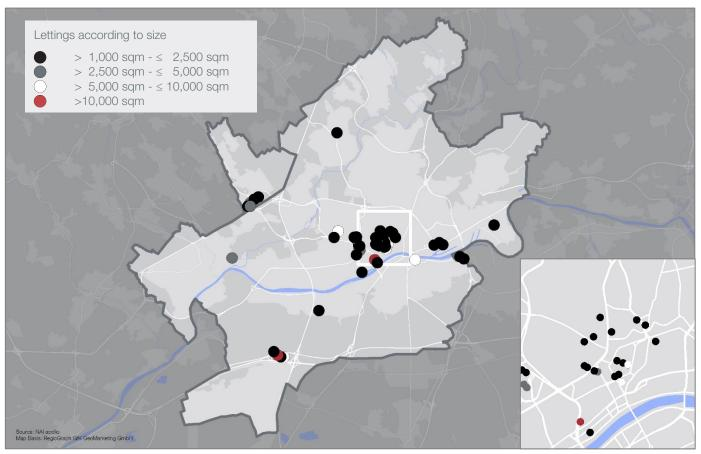
Office Locations



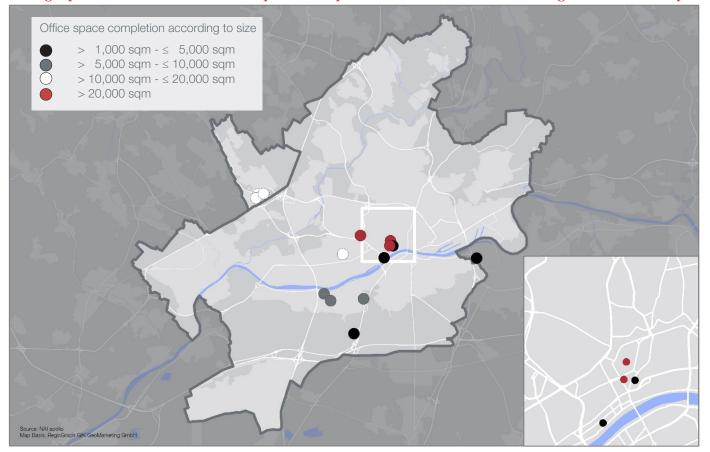


Market Data

Geographical localisation of large-scale lettings Q1-Q3 2021 accor. to size categories (> 1,000 sqm)

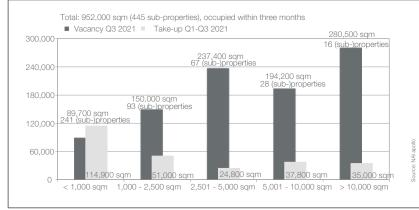


Geographical localisation of office spaces completions 2021 accor. to size categories (> 1,000 sqm)



Market Data

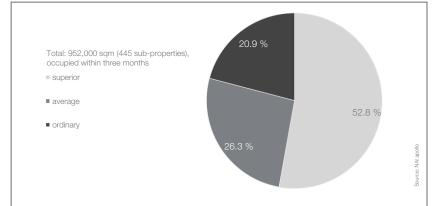
Vacancy according to vacancy size Q3 2021



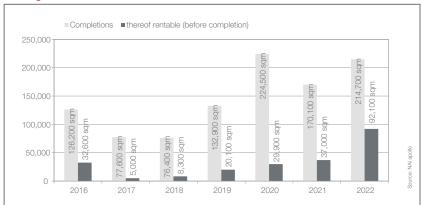
Vacancy according to asking rent Q3 2021



Vacancy according to quality of space Q3 2021



Completions

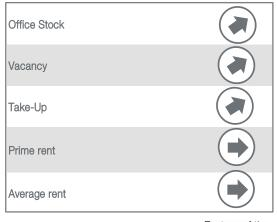


Office buildings with a total space of 35,600 sqm were completed in the Frankfurt market area in the third guarter of 2021. One of the most prominent buildings here is the "Global Tower" with around 30,000 sqm of office space. Space removed from the office market amounted to about 47,200 sqm. Accordingly, office stock in the Frankfurt market area fell to 11.44 million sqm as of the end of September 2021. According to current information, the project development volume for 2021 as a whole will be 170,100 sqm, of which almost 80 % has already been let. Around 214,700 sqm is currently expected to be completed next year, and the pre-letting guota for 2022 is 57 %.

The increase in office vacancies in Frankfurt that was evident in previous, coronavirus-blighted quarters seems to have eased off for the time being. Market-active vacancies stood at around 952,000 sqm as of 30 September 2021. This represents an increase of only 1,000 sqm compared to the previous quarter. The vacancy rate is therefore steady at 8.3 %.

The Frankfurt office market is in an encouraging recovery phase. Letting activity over the last few months can be seen as a clear sign of market revival, and an additional increase in demand is to be expected. Further large leases to be signed in the fourth quarter can be anticipated. In this respect, take-up of around 329,000 sqm is forecast for 2021 as a whole, which would be well above the previous year.

Outlook next 12 months



Partner of the

Napollo group

Surroundings



Market Data Surroundings of Frankfurt Average and Prime Rents

Source: NAI apollo Map Basis: RegioGraph GfK GeoMarketing GmbH Based on 3,195 offers (09/2020 - 08/2021) VALUE Marktdatenbank



Cities

Office space, vacancy, prime rent, average rent Q3 2021

	Office Space (in m. sqm) Take-Up (sqm)	Vacancy (in %)	Prime rent (€/sqm) A	verage rent (€/sqm)
Berlin	19.30	531,000	3.1	40.00	27.10
Dusseldorf	7.42	195,200	7.4	28.50	15.79
Frankfurt a. M.	11.44	263,500	8.3	46.00	23.00
Hamburg	14.10	358,000	3.8	31.40	18.00
Munich	20.85	434,000	4.3	40.20	22.20

Prime yields Q3 2021

	Prime office yields	Prime retail yields	Prime logistics yields
Berlin	2.45 %	2.90 %	3.20 %
Dusseldorf	2.90 %	3.25 %	3.20 %
Frankfurt a. M.	2.80 %	3.15 %	3.20 %
Hamburg	2.65 %	3.10 %	3.20 %
Munich	2.55 %	2.90 %	3.20 %
Total	Ø=2,65 %	Ø=3,05 %	Ø = 3,20 %

Frankfurt a.M.

Top take-up Q1-Q3 2021

Property + Location	Tenant / Owner Occupier	Leased area in sqm	
Kreisler, Baseler Straße 46-48 / Gutleutstraße 80-82 / Station District	Nestlé	20,000	
The Move Blue, De-Saint-Exupéry-Straße 3-5 / Airport	Siemens	15,000	
Palazzo Fiorentino, Gerbermühlstraße 3-5 / Sachsenhausen	City of Frankfurt (Jobcenter Frankfurt)	7,600	98
Development Solmsstraße 20-22 / City West	Mainova	6,900	e: NAI api
De-Saint-Exupéry-Straße 8 / Airport	Schaeffler	5,600	Source

Top investments Q1-Q3 2021

Property + Location	Purchaser	Purchase Price in €*	
Four - T1, Neue Schlesingergasse, Große Gallusstraße 10-14	AllianzGruppe / Bayerische Versorgungskammer	approx. €1,400,000,000	
Skyper, Taunusanlage 1	Ampega Asset Management	approx. €550,000,000	
Sparda-Bank Tower, Europa-Allee 68	Sparda-Bank	confidential	
GIZ-Campus Eschborn, Ludwig-Erhard-Straße, Eschborn	Deutsche Gesellschaft für Internat. Zusammenarbeit	approx. €220,000,000	NAI apoli estimated
Westend Carree, Grüneburgweg 14-18	Ardian Real Estate	> €200,000,000	Source "perfy



ONE PARTNER. ALL SERVICES. ALL ASSET CLASSES. OFFICE - RETAIL - LOGISTICS - RESIDENTIAL

ASSET MANAGEMENT

VALUATION AND RESEARCH

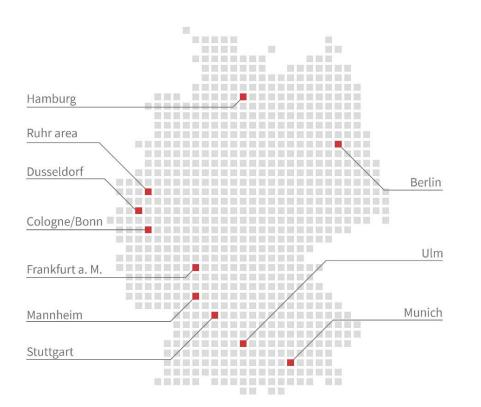
CORPORATE FINANCE ADVISORY

CORPORATE REAL ESTATE SERVICES

HEALTH CARE

SALES

LETTING



YOUR PROPERTY PARTNER – WE DISTINGUISH OURSELVES BY

OWNER-MANAGED

PARTNER ACTIVE IN DAY-TO-DAY BUSINESS

MORE THAN 30 YEARS OF MARKET EXPERIENCE

INDEPENDENT - INNOVATIVE - SOLUTION-ORIENTED

LOCAL - NATIONAL - TOP NETWORK

FLEXIBLE - CUSTOMER-FOCUSED - COMPETENT



Copyright © NAI apollo, 2021. This report is for information purposes only. It was complied with the utmost care and is based on information from sources that we regard as being reliable, but for which we assume no liability for their accuracy, completeness or correctness. Estimates, figures and forecasts contained in this document are for guidance only. This report does not pursue the aim of promoting the purchase or sale of a particular financial investment and thus should not be considered as such an offer. The reader of this report must make his or her own independent decisions in regard to correctness and completeness. The NAI apollo assumes no liability for direct or indirect damage that arises through inaccuracies, omissions or errors in this report. We reserve the right to make changes and/or additions to the information contained therein at any time. Neither the report nor parts thereof may be published, reproduced or passed on without the written consent of the NAI apollo.

Napollo